Atmos. Meas. Tech., 6, 817–822, 2013 www.atmos-meas-tech.net/6/817/2013/ doi:10.5194/amt-6-817-2013 © Author(s) 2013. CC Attribution 3.0 License.





Jena Reference Air Set (JRAS): a multi-point scale anchor for isotope measurements of CO₂ in air

M. Wendeberg, J. M. Richter, M. Rothe, and W. A. Brand

Max Planck Institute for Biogeochemistry Jena, P.O. Box 100164, 07701 Jena, Germany

Correspondence to: W. A. Brand (wbrand@bgc-jena.mpg.de)

Received: 30 July 2012 – Published in Atmos. Meas. Tech. Discuss.: 13 September 2012 Revised: 7 March 2013 – Accepted: 8 March 2013 – Published: 26 March 2013

Abstract. The need for a unifying scale anchor for isotopes of CO_2 in air was brought to light at the 11th WMO/IAEA Meeting of Experts on Carbon Dioxide in Tokyo 2001. During discussions about persistent discrepancies in isotope measurements between the worlds leading laboratories, it was concluded that a unifying scale anchor for Vienna Pee Dee Belemnite (VPDB) of CO_2 in air was desperately needed. Ten years later, at the 2011 Meeting of Experts on Carbon Dioxide in Wellington, it was recommended that the Jena Reference Air Set (JRAS) become the official scale anchor for isotope measurements of CO_2 in air (Brailsford, 2012).

The source of CO_2 used for JRAS is two calcites. After releasing CO_2 by reaction with phosphoric acid, the gases are mixed into CO_2 -free air. This procedure ensures both isotopic stability and longevity of the CO_2 . That the reference CO_2 is generated from calcites and supplied as an air mixture is unique to JRAS. This is made to ensure that any measurement bias arising from the extraction procedure is eliminated. As every laboratory has its own procedure for extracting the CO_2 , this is of paramount importance if the local scales are to be unified with a common anchor.

For a period of four years, JRAS has been evaluated through the IMECC¹ program, which made it possible to distribute sets of JRAS gases to 13 laboratories worldwide. A summary of data from the six laboratories that have reported the full set of results is given here along with a description of the production and maintenance of the JRAS scale anchors.

¹IMECC refers to the EU project "Infrastructure for Measurements of the European Carbon Cycle" (http://imecc.ipsl.jussieu.fr/).

1 Introduction

1.1 State of affairs

Prior to the 11th WMO/IAEA Meeting of Experts on Carbon Dioxide in Tokyo 2001, a project funded by the International Atomic Energy Agency (IAEA) called CLAS-SIC (Circulation of Laboratory Air Standards for Stable Isotope inter-Comparisons) had revealed significant discrepancies between four of the world's leading laboratories (Allison et al., 2003). The results from the CLASSIC project were based on five high-pressure cylinders filled with chemically modified air and two canisters with pure CO₂. These gases had been circulated during two campaigns (1996– 1998, 1999–2000) between CMAR/CSIRO² (Aspendale, Australia), INSTAAR/NOAA (Boulder, USA), Scripps Institution of Oceanography (La Jolla, USA), and the Center for Atmospheric and Oceanic Studies at Tohoku University (TU), Sendai, Japan.

The results reported from the pure CO₂ canisters exposed differences between the laboratories exceeding the interlaboratory target precision of 0.01 ‰ for δ^{13} C, leading the authors of the report to state: "The mean differences in reported values are consistent with uncertainties in assignment of the isotopic composition of in-house pure CO₂ working standards onto the VPDB CO₂ scale".

For the analysis of air in the high pressure cylinders, the results were not much better. Although the differences between two campaigns within the laboratories met the target precision, the average differences relative to the CMAR/CSIRO results for δ^{13} C between the laboratories ranged from -0.022 to +0.118 ‰ and for δ^{18} O the range

²See Table 1.

Table 1.	Laboratories	that	partici	nated in	the JF	RAS	project.
I able I	Laboratories	unui	purner	patea m	une sr	<u>u 10</u>	project.

Laboratoire des Sciences du Climat et de l'Environnement (LSCE)	Gif sur Yvette Cedex	France
Department of Environmental Physics – AGH-University of Science and Technology	Kraków	Poland
Institute of Environmental Physics – University of Heidelberg (UH-IUP)	Heidelberg	Germany
Scripps Institution of Oceanography - University of	La Jolla	USA
California-San Diego (SIO)		
CSIRO - Center for Marine and Atmospheric Research	Aspendale, Victoria	Australia
(CMAR/CSIRO)		
Environment Canada - Stable Isotope Research Laboratory (EC)	Downsview Ontario	Canada
National Institute for Environmental Studies (NIES)	Tsukuba	Japan
Institute for Reference Materials and Measurements (IRMM)	Geel	Belgium
Climate and Environmental Physics – University of Bern (UB)	Bern	Switzerland
Institute of Arctic and Alpine Research – University of Colorado	Boulder, Colorado	USA
(INSTAAR/NOAA)		
Center for Atmospheric and Oceanic Science - Indian Institute of	Bangalore	India
Science (IIS)		
Max Planck Institute for Biogeochemistry (MPI-BGC)	Jena	Germany
National Institute of Water and Atmospheric Research (NIWA)	Wellington	New Zealand

was -0.804 to +0.112 ‰. Quoting the report: "As with GS20B³, the mean difference between laboratories is consistent with problems in assignment onto the VPDB-CO₂ reference scale".

At the root of this problem was and still is the fact that both methods for scale anchoring and the choice of anchor vary from laboratory to laboratory. A further complicating factor was that all available scale anchors were pure CO₂, thus forcing the laboratories to anchor their scales by comparing the CO₂ they extracted from air to pure reference CO₂ – a comparison that adds any possible bias caused by the extraction of CO₂ from air to the local scale. As the extraction method is unique to the laboratory, the resulting local scale will hence differ from laboratory to laboratory.

In addition to this weakness in scale definition, results were hampered by the cross-contamination or eta effect that has been plaguing isotope mass spectrometers over years (Meijer et al., 2000; Verkouteren et al., 2003a, b) and, thus, causing scale contraction. Further inconsistencies were found in the correction procedures for the ¹⁷O contribution used when translating ion currents into delta values (Brand et al., 2010) and in the algorithms applied for removing the inevitable presence of N₂O in the CO₂ gas extracted from air cryogenically (Sirignano et al., 2004; Ghosh and Brand, 2004).

1.2 The Jena Reference Air Set – JRAS

A JRAS set consists of two 5L glass flasks containing CO_2 from two different calcites mixed into CO_2 -free air. Reference gases are problematic to store and keep unaltered regarding the isotopic composition. For reliable long-term stability, solid (or liquid) materials are preferred. For

the carbon and oxygen isotopes, the internationally available and agreed upon primary reference materials are carbonates: NBS 19 with $\delta^{13}C_{VPDB} = +1.95 \%$ and LSVEC with $\delta^{13}C_{\text{VPDB}} = -46.6 \,\%$ (Coplen et al., 2006). By also using solid calcites for anchoring the air-CO₂ scale, enough material can be prepared and stored without risk of isotopic alteration to ensure both longevity and stability of the JRAS scale anchors. The first of the two calcites, MAR-J1, with $\delta^{13}C_{VPDB} \sim +2 \%$, has characteristics (isotopic composition, trace elements, grain size) that are almost identical to NBS 19, the primary scale anchor for Vienna Pee Dee Belemnite (VPDB). The second calcite, OMC-J1, is also similar to NBS 19, but not as close as MAR-J1 (see Ghosh et al., 2005). It was chosen as a compromise after a long and unsuccessful search for an ideal candidate to serve as a second anchor point to the VPDB isotope scale. Ideally, this point should be close to that of atmospheric CO₂; however, OMC-J1 provides an adequate range between the two anchor points with a δ^{13} C value of about -4 ‰ on the VPDB scale (Ghosh et al., 2005).

In order to keep the variability arising from the preparation of the reference CO₂ at a minimum, a computer-controlled system has been designed and built at the MPI-BGC stable isotope facility (Ghosh et al., 2005). The system prepares CO₂ by digestion of the calcites in highly concentrated phosphoric acid and mixes it into CO₂-free air in batches large enough to provide three 5L flasks (p = 1.5 bar) at a time. The δ^{13} C scale at the BGC Isolab has been established by repeated analysis of preparations of the primary calcites, NBS 19 and LSVEC, using the automated preparation system (Ghosh et al., 2005; Brand et al., 2009). This scale, JRAS-06, which is firmly anchored at +1.95 ‰ and -46.6 ‰ exactly and is continuously maintained, has been

³One of the two pure CO_2 canisters.

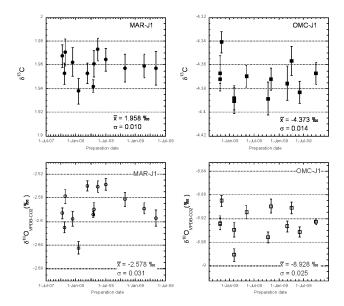


Fig. 1. Production variability of the JRAS gases over time. Each data point represents an average of nine measurements of the prepared CO₂-air mix, three per flask within a batch. Thus the overall standard deviation (1σ) reflects the combined variability between the prepared CO₂ as well as the uncertainty related to the extraction and mass spectrometric measurements performed in the MPI-BGC laboratory.

Table 2. δ^{13} C results. Linear regression resulting from comparing local scales to JRAS-06.

	y = a + bx		
	а	b	R^2
INSTAAR, University of Colorado, USA	-0.0721	0.9836	0.99997
NIES, Japan	-0.0199	0.9963	1
Scripps Institution of Oceanography, USA	-0.1198	0.9795	0.99999
University of Heidelberg, Germany	-0.0321	1.0016	0.99999
NIWA, New Zealand	0.0503	1.0026	0.99994
MPI-BGC, Germany	0.0007	0.9992	1

used to assign the initial values of the JRAS sets before distribution.

Figure 1 shows the inter-batch δ^{13} C variability of the produced CO₂ between 2007 and 2009. These data provide the information regarding the maintenance and repeatability of the JRAS-06 scale over time. The preparations should not vary by a large amount in order to maintain the anchor point fixed in time. It is important to note that – because the isotopic composition of the flasks is measured and assigned during this procedure – the preparation variability is not propagated into an uncertainty of the scale anchor.

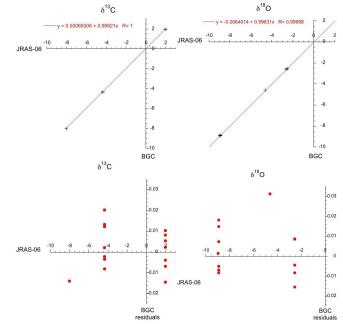


Fig. 2. Regression and residuals plots of MPI-BGC measurements (n = 15) of JRAS gases treated as independent samples to the originally assigned values on the JRAS-06 scale. Left panels show the δ^{13} C data and right panels the corresponding δ^{18} O data.

Table 3. δ^{18} O results. Linear regression resulting from comparing local scales to JRAS-06.

	y = a + bx		
	а	b	R^2
INSTAAR, University of Colorado, USA	0.0399	0.9667	0.99997
NIES, Japan	-0.09	0.9895	0.99999
Scripps Institution of Oceanography, USA	-0.3153	0.9426	0.99722
University of Heidelberg, Germany	0.151	1.0024	0.9999
NIWA, New Zealand	-0.0709	0.9549	0.99872
MPI-BGC, Germany	-0.0064	0.9963	0.99998

2 Results

Test and evaluation

The JRAS concept has been evaluated from 2007 to 2011 as a part of the European Commission funded program – Infrastructure for Measurements of the European Carbon Cycle, IMECC. Thanks to IMECC the isotope laboratory at MPI-BGC has been able to produce and distribute 50 JRAS sets. Thirteen laboratories from all over the world volunteered to participate in the IMECC-JRAS project (Table 1). Each of the laboratories received a JRAS set which, when exhausted, was replaced with a new set. The number of analyses performed varied between the participating laboratories due to differences in workload and instrument availability. The project as a whole totaled over 250 analyses of the JRAS scale anchors.

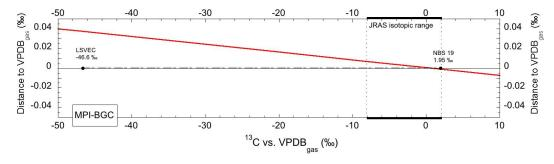


Fig. 3. Extrapolation of the MPI-BGC results presented in Fig. 2 to the isotopic range spanned by NBS 19 and LSVEC.

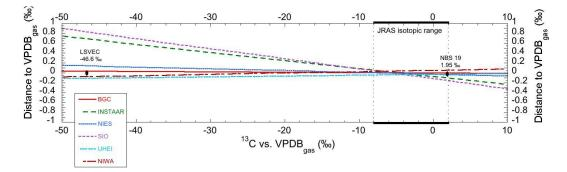


Fig. 4. Extrapolation based on linear regression of the JRAS δ^{13} C data.

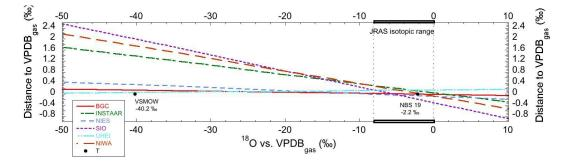


Fig. 5. Extrapolation based on linear regression of the JRAS δ^{18} O data.

In the spring of 2010 the JRAS project was augmented with 5 L glass flasks containing calibrated (dry ambient) air; this was a result of requests made during discussions at the 15th WMO/IAEA Meeting of Experts on Carbon Dioxide in Jena 2009 (Brand, 2010). While these air samples do not constitute an immediate scale anchor (this is still exclusively made via the calcite materials MAR-J1 and OMC-J1), they add an important data point right at the isotope composition of atmospheric CO_2 , thus allowing for a three-point comparison of the local scale implementations.

We obtained complete data sets including the ambient air sample from only six of the thirteen laboratories. These JRAS results were evaluated by comparing the analytical results on the local scales with the values assigned on the JRAS-06 scale. MPI-BGC also participated in the evaluation by intermittently measuring JRAS gases as independent samples. These BGC results are shown in Fig. 2, where the (least square) linear regression represents the agreement between the round-robin measurements and the initial assignment results on the JRAS-06 scale. The additive term in the equation signifies an offset between the two sets of data, and the factor/slope describes differences in standardization strategies between laboratories or serves as a quantification of any scale contraction occurring. As both the term and the factor are negligible, the BGC results validate the ability of Isolab to maintain the JRAS-06 scale.

In Fig. 3 the BGC Isolab data presented in Fig. 2 are extrapolated to a wider delta scale, now covering the whole isotopic range of the two primary scale anchors, NBS 19 and LSVEC. This plot provides an enhanced visual characterization of scale discrepancies caused by different standardization schemes or possibly scale contraction issues. For MPI-BGC, the deviation of the scale is insignificant, amounting to 0.04 ‰ only over a scale distance of almost 50 ‰. However, when we plot the results from all participating laboratories that included the air samples in their measurements, the deviations become more prominent (Table 2, Fig. 4).

In Fig. 4 the results from the different laboratories are extrapolated in the same fashion as shown in Fig. 3 for MPI-BGC to demonstrate the relationship between the local scales and VPDBgas. The offsets between local scales and VPDB- CO_2 (term *a* in Table 2) determined by the JRAS project are not much different from those reported in the CLASSIC project. Hence, the situation has remained largely unchanged over the last decade. With the JRAS project the scale comparison is going further than during CLASSIC by using a multi-point scale anchor, thereby allowing to test the local scales for scale contraction issues. Scale contraction (i.e., the scale offset is linearly dependent on the delta value) can be caused by differences in standardization methods/materials or cross contamination in the mass spectrometer. The results from JRAS clearly suggest that these issues are real and significant (slope b in Table 2), although not for all laboratories. For example, the factor b values of the regressions for University of Heidelberg and NIWA are so small that the slope is insignificant, thus explaining the sign of the slopes, which otherwise would indicate a virtual scale expansion.

The results for oxygen isotopes can be evaluated in the same way as those for δ^{13} C. Here the offsets are expected to be larger, reflecting the commonly observed uncertainties in oxygen isotope measurements (Table 3, Fig. 5). Factors contributing to the uncertainty are the correction for N₂O present in the analyzed gas (the correction for the m/z 46 ion current is larger than that for m/z 45; see Sirignano et al., 2004; Ghosh and Brand, 2004), the δ^{18} O value used for digesting the calcite during standardization (Wendeberg et al., 2011) and the ¹⁷O correction (Brand et al., 2010). The latter have been the focus of the WMO recommendations for several years, where the need for a unified use of the Assonov correction has been emphasized (Assonov et al., 2003).

3 Conclusions

Ten years after the need for a unifying scale anchor for CO_2 in air was formulated, the participants of the 16th WMO/IAEA Meeting of Experts on Carbon Dioxide in Wellington 2011 have decided to recommend the JRAS gases for use as the official scale anchor for measurement of atmospheric CO₂ on the VPDB scale (Brailsford, 2012). This along with a unified use of the ¹⁷O correction will hopefully contribute greatly to harmonize the various local scales.

The MPI-BGC lab will continue to aid in this process, now as a WMO-endorsed Central Calibration Lab, by providing calibration for high-pressure tanks based on the JRAS procedure. Acknowledgements. We would like to thank all participants in the various laboratories for extending their best efforts into this (rather tedious) endeavor. In particular we would like to acknowledge their openness in communicating their results to the general public. We are indebted to three reviewers, whose suggestions helped to clarify several issues and improved readability of the manuscript. For financial support, we are indebted to the EU-IMECC project. Without this support for funding flasks, tanks and providing financial support for M.W., this study would not have been possible.

The service charges for this open access publication have been covered by the Max Planck Society.

Edited by: A. C. Manning

References

- Allison, C. E., Francey, R. J., White, J. W. C., Vaughn, B., Wahlen, M., Bollenbacher, A., and Nakazawa, T.: What have we learnt about stable isotope measurements from IAEA CLASSIC, in: Proceedings of the 11th WMO/IAEA Meeting of CO₂ Experts, Tokyo 2001, WMO/GAW publication series, 148, 17–30, 2003.
- Assonov, S. S. and Brenninkmeijer, C. A. M.: On the O-17 correction for CO₂ mass spectrometric isotopic analysis, Rapid Commun. Mass Sp., 17, 1007–1016, 2003.
- Brailsford, G. (Ed.): Expert Group Recommendations; 16th WMO/IAEA Meeting on Carbon Dioxide, Other Greenhouse Gases, and Related Measurement Techniques (GGMT-2011), in: WMO-GAW Report No. 206, Wellington, 1–31, available at: http://www.wmo.int/pages/prog/arep/gaw/gaw-reports. html, 2012.
- Brand, W. A. (Ed.): Expert Group Recommendations; 15th WMO/IAEA Meeting on Carbon Dioxide, Other Greenhouse Gases, and Related Measurement Techniques (GGMT-2009), in: WMO-GAW Report No. 194, Jena, available at: http: //www.wmo.int/pages/prog/arep/gaw/gaw-reports.html (last access: 25 March 2013), 2010.
- Brand, W. A., Huang, L., Mukai, H., Chivulescu, A., Richter, J. M., and Rothe, M.: How well do we know VPDB? Variability of delta C-13 and delta O-18 in CO₂ generated from NBS19calcite, Rapid Commun. Mass Sp., 23, 915–926, 2009.
- Brand, W. A., Assonov, S. S., and Coplen, T. B.: Correction for the O-17 interference in delta(C-13) measurements when analyzing CO₂ with stable isotope mass spectrometry (IUPAC Technical Report), Pure Appl. Chem., 82, 1719–1733, 2010.
- Coplen, T. B., Brand, W. A., Gehre, M., Gröning, M., Meijer, H. A. J., Toman, B., and Verkouteren, R. M.: New guidelines for delta C-13 measurements, Anal. Chem., 78, 2439–2441, 2006.
- Ghosh, P. and Brand, W. A.: The effect of N₂O on the isotopic composition of air-CO₂ samples, Rapid Commun. Mass Sp., 18, 1830–1838, 2004.
- Ghosh, P., Patecki, M., Rothe, M., and Brand, W. A.: Calcite-CO₂ mixed into CO₂-free air: a new CO₂-in-air stable isotope reference material for the VPDB scale, Rapid Commun. Mass Sp., 19, 1097–1119, doi:10.1002/rcm.1886, 2005.
- Meijer, H. A. J., Neubert, R. E. M., and Visser, G. H.: Cross contamination in dual inlet isotope ratio mass spectrometer, Int. J. Mass Spectrom., 198, 45–61, 2000.

- Sirignano, C., Neubert, R. E. M., and Meijer, H. A. J.: N₂O influence on isotopic measurements of atmospheric CO₂, Rapid Commun. Mass Sp., 18, 1839–1846, 2004.
- Verkouteren, R. M., Allison, C. E., Studley, S. A., and Leckrone, K. J.: Isotopic metrology of carbon dioxide. I. Interlaboratory comparison and empirical modeling of inlet equilibration time, inlet pressure, and ion source conductance, Rapid Commun. Mass Sp., 17, 771–776, 2003a.
- Verkouteren, R. M., Assonov, S., Klinedinst, D. B., and Brand, W. A.: Isotopic metrology of carbon dioxide. II. Effects of ion source materials, conductance, emission, and accelerating voltage on dual-inlet cross contamination, Rapid Commun. Mass Sp., 17, 777–782, 2003b.
- Wendeberg, M., Richter, J. M., Rothe, M., and Brand, W. A.: δ^{18} O anchoring to VPDB: calcite digestion with 18O-adjusted orthophosphoric acid, Rapid Commun. Mass Sp., 25, 851–860, 2011.